2004 Scheduled Maintenance Guide



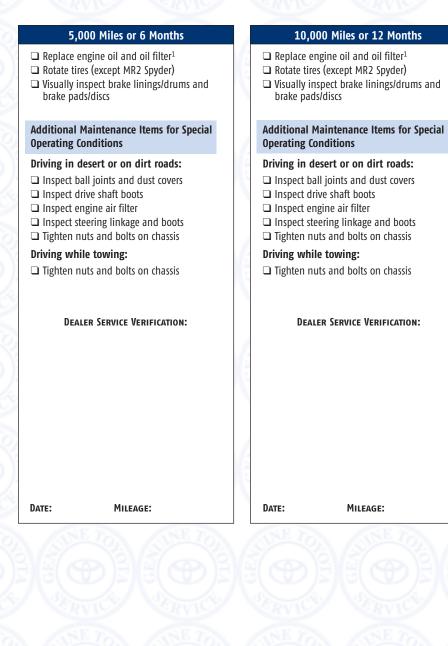
PASSPORT

TO PERFORMANCE

FOLLOWING THE CHARTS

The scheduled maintenance log identifies the maintenance required at each mileage interval and corresponding time interval based on mileage of approximately 833 miles per month. If you drive more than 833 miles per month, you should obtain maintenance at the indicated mileage interval rather than the indicated time interval.

The maintenance log charts are colored differently for cars and SUVs/trucks. Charts for cars have dark blue bars and charts for SUVs/trucks have gold bars. Be sure to follow the appropriate charts for your vehicle.



Scheduled Maintenance Logs

15,000 Miles or 18 Months

- □ Replace engine oil and oil filter¹
- □ Rotate tires (except MR2 Spyder)
- Usually inspect brake linings/drums and brake pads/discs
- □ Inspect the following:
 - ____ Ball joints and dust covers
 - ____ Brake lines and hoses
 - ___ Drive shaft boots

 - ____ Engine coolant

- ___ Exhaust pipes and mountings ____ Steering gear box
- ____ Steering linkage and boots

Note: Driving in heavy traffic, on dirt roads or in urban, dusty or desert areas may shorten the life of the cabin air filter. Replacement may be needed if you notice reduced air flow from the air conditioner and heater or if the windows fog easily when you use the "Fresh" mode. Consult your dealer if any of these conditions occur.

Additional Maintenance Items for Special Operating Conditions

Driving in desert or on dirt roads:

□ Inspect engine air filter Tighten nuts and bolts on chassis

Driving while towing:

- □ Inspect automatic transmission fluid (Avalon)
- □ Inspect differential oil (Avalon)
- □ Tighten nuts and bolts on chassis

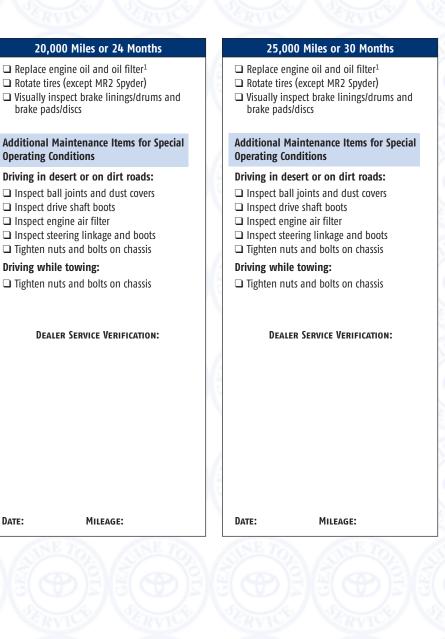
DEALER SERVICE VERIFICATION:

DATE:

MILEAGE:

¹ Reset the oil replacement reminder ("MAINT REQD") light after replacing engine oil, if vehicle is equipped with this light.

Scheduled Maintenance Logs



_ Fuel lines and connections, fuel tank band and fuel tank vapor vent system hoses

Fuel tank cap gasket

____ Steering gear box

____ Radiator core and condenser

____ Steering linkage and boots

____ Transmission fluid or oil

30,000 Miles or 36 Months

- □ Replace engine oil and oil filter¹
- □ Rotate tires (except MR2 Spyder)
- □ Replace cabin air filter (if equipped)
- Replace engine air filter
- □ Replace spark plugs (ECHO)²
- □ Inspect the following:
 - ____Ball joints and dust covers
 - _ Brake lines and hoses
 - ____ Brake linings/drums and brake pads/discs³
 - Differential oil
 - Drive shaft boots
 - _ Engine coolant
 - ___ Exhaust pipes and mountings

Additional Maintenance Items for Special Operating Conditions

Driving in desert or on dirt roads:

Tighten nuts and bolts on chassis

Driving while towing:

- □ Replace automatic transmission fluid (Avalon)
- Replace differential oil (Avalon and models with integrated manual transmission)
 Replace manual transmission oil
- Tighten nuts and bolts on chassis

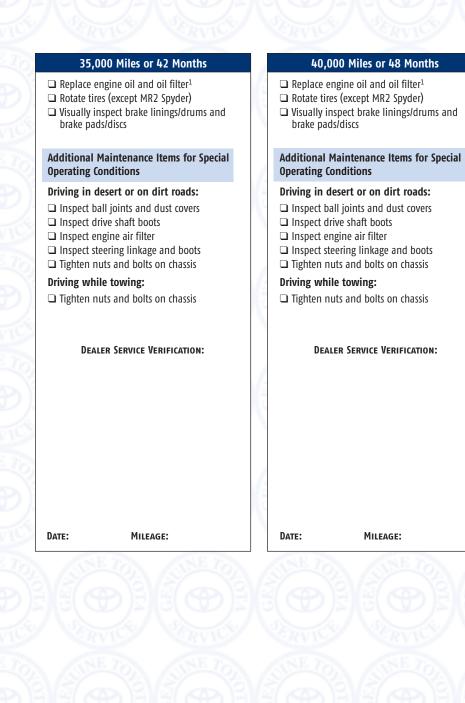
DEALER SERVICE VERIFICATION:

DATE:

MILEAGE:

¹ Reset the oil replacement reminder ("MAINT REQD") light after replacing engine oil, if vehicle is equipped with this light.
 ² Required under the terms of the Emission Control Warranty.
 ³ Inspect thickness measurement and disc runout.

Scheduled Maintenance Logs



45,000 Miles or 54 Months

- $\hfill \square$ Replace engine oil and oil filter 1
- □ Rotate tires (except MR2 Spyder)
- Usually inspect brake linings/drums and brake pads/discs
- □ Inspect the following:
 - ____ Ball joints and dust covers
 - ____ Brake lines and hoses
 - ___ Drive shaft boots

 - ____ Engine coolant

- Exhaust pipes and mountings ____ Steering gear box
- ____ Steering linkage and boots

Note: Driving in heavy traffic, on dirt roads or in urban, dusty or desert areas may shorten the life of the cabin air filter. Replacement may be needed if you notice reduced air flow from the air conditioner and heater or if the windows fog easily when you use the "Fresh" mode. Consult your dealer if any of these conditions occur.

Additional Maintenance Items for Special Operating Conditions

Driving in desert or on dirt roads:

□ Inspect engine air filter Tighten nuts and bolts on chassis

Driving while towing:

- □ Inspect automatic transmission fluid (Avalon)
- □ Inspect differential oil (Avalon)
- □ Tighten nuts and bolts on chassis

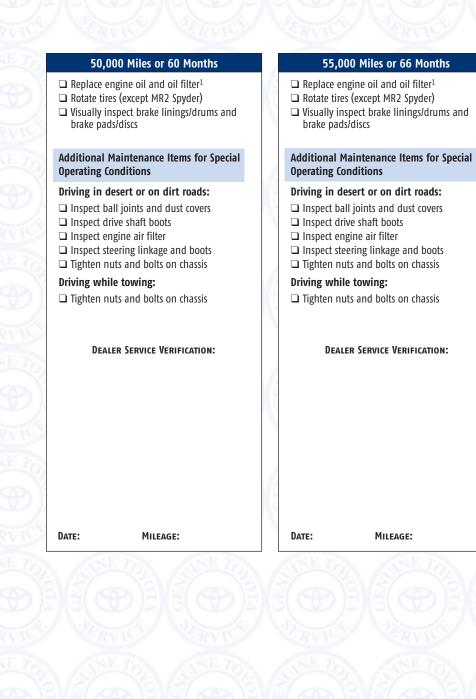
DEALER SERVICE VERIFICATION:

DATE:

MILEAGE:

¹ Reset the oil replacement reminder ("MAINT REQD") light after replacing engine oil, if vehicle is equipped with this light.

Scheduled Maintenance Logs



Scheduled Maintenance Logs

60,000 Miles or 72 Months

- $\hfill \square$ Replace engine oil and oil filter 1
- □ Rotate tires (except MR2 Spyder)
- Replace spark plugs (ECHO)²
- □ Replace cabin air filter (if equipped)
- Replace engine air filter

□ Inspect the following:

- ____Ball joints and dust covers
- Brake lines and hoses
- ___ Brake linings/drums and brake pads/discs³
- ___ Differential oil
- ___ Drive belts⁴
- Drive shaft boots
- ____ Engine coolant
- ___ Engine valve clearance

- ___ Exhaust pipes and mountings
- _ Fuel lines and connections, fuel tank band and fuel tank vapor vent system hoses
- ___ Fuel tank cap gasket
- ____Radiator core and condenser
- ____ Steering gear box ____ Steering linkage and boots
- ____ Transmission fluid or oil

Additional Maintenance Items for Special Operating Conditions

Driving in desert or on dirt roads:

Tighten nuts and bolts on chassis

Driving while towing:

- Replace differential oil (Avalon and models with integrated manual transmission)
 Replace transmission fluid or oil
- □ Tighten nuts and bolts on chassis
- 0

DEALER SERVICE VERIFICATION:

DATE:

MILEAGE:

¹ Reset the oil replacement reminder ("MAINT REQD") light after replacing engine oil, if vehicle is equipped with this light.

- ² Required under the terms of the Emission Control Warranty.
- ³ Inspect thickness measurement and disc runout.

⁴ Initial inspection at 60,000 miles/72 months. Inspect every 15,000 miles/18 months thereafter.

Scheduled Maintenance Logs



Scheduled Maintenance Logs

75,000 Miles or 90 Months

- $\hfill \square$ Replace engine oil and oil filter 1
- □ Rotate tires (except MR2 Spyder)
- Usually inspect brake linings/drums and brake pads/discs
- □ Inspect the following:
 - ____ Ball joints and dust covers
 - ____Brake lines and hoses
 - ____ Drive belts
 - ____ Drive shaft boots

- Engine coolant
 Exhaust pipes and mountings
 Steering gear box
- ____ Steering linkage and boots

Note: Driving in heavy traffic, on dirt roads or in urban, dusty or desert areas may shorten the life of the cabin air filter. Replacement may be needed if you notice reduced air flow from the air conditioner and heater or if the windows fog easily when you use the "Fresh" mode. Consult your dealer if any of these conditions occur.

Additional Maintenance Items for Special Operating Conditions

Driving in desert or on dirt roads:

Inspect engine air filter
 Tighten nuts and bolts on chassis

Driving while towing:

- □ Inspect automatic transmission fluid (Avalon)
- Inspect differential oil (Avalon)
- □ Tighten nuts and bolts on chassis

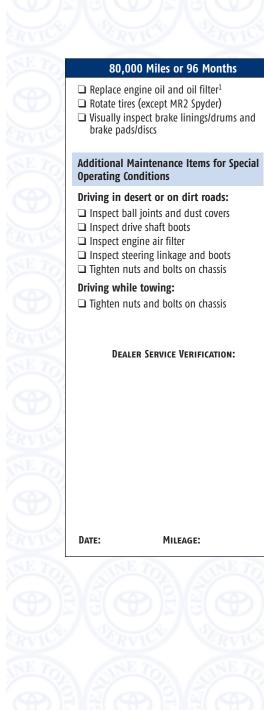
DEALER SERVICE VERIFICATION:

DATE:

MILEAGE:

¹ Reset the oil replacement reminder ("MAINT REQD") light after replacing engine oil, if vehicle is equipped with this light.

Scheduled Maintenance Logs



85,000 Miles or 102 Months □ Replace engine oil and oil filter¹ □ Rotate tires (except MR2 Spyder) Usually inspect brake linings/drums and brake pads/discs Additional Maintenance Items for Special **Operating Conditions** Driving in desert or on dirt roads: □ Inspect ball joints and dust covers □ Inspect drive shaft boots □ Inspect engine air filter □ Inspect steering linkage and boots Tighten nuts and bolts on chassis Driving while towing: □ Tighten nuts and bolts on chassis **DEALER SERVICE VERIFICATION:** DATE: MILEAGE:

90,000 Miles or 108 Months

- $\hfill\square$ Replace engine oil and oil filter^1
- □ Rotate tires (except MR2 Spyder)
- □ Replace cabin air filter (if equipped)
- Replace engine air filter
- □ Replace spark plugs (ECHO)²
- Replace timing belt (Avalon, Camry with 1MZ-FE or 3MZ-FE, Camry Solara with 3MZ-FE)
- □ Inspect the following:
 - ____ Ball joints and dust covers
 - Brake lines and hoses
 - ___ Brake linings/drums and brake pads/discs³
 - ___ Differential oil
 - ___ Drive belts
 - ___ Drive shaft boots
 - ___ Engine coolant
 - ___ Exhaust pipes and mountings
- Fuel lines and connections, fuel tank band and fuel tank vapor vent system hoses
- ____ Fuel tank cap gasket
- ____ Radiator core and condenser
- ____ Steering gear box
- _____ Steering linkage and boots
- ____ Transmission fluid or oil

Additional Maintenance Items for Special Operating Conditions

Driving in desert or on dirt roads:

□ Tighten nuts and bolts on chassis

Driving while towing:

- Replace differential oil (Avalon and models with integrated manual transmission)
 Replace transmission fluid or oil
- Tighten nuts and bolts on chassis

DEALER SERVICE VERIFICATION:

DATE:

MILEAGE:

¹ Reset the oil replacement reminder ("MAINT REQD") light after replacing engine oil, if vehicle is equipped with this light.
 ² Required under the terms of the Emission Control Warranty.
 ³ Inspect thickness measurement and disc runout.

95,0	00 Miles or 1	L14 Months
□ Rotate tire	ngine oil and es (except MR2 Ispect brake li Is/discs	
Additional I Operating Co		Items for Spec
□ Inspect ba □ Inspect d	esert or on d all joints and c ive shaft boot	lust covers
□ Inspect st □ Tighten n	ngine air filter eering linkage uts and bolts o	
Driving whi Tighten n	le towing: uts and bolts (on chassis
Deai	ER SERVICE VE	RIFICATION:
Date:	MILEA	

100,000 Miles or 120 Months

- □ Replace engine oil and oil filter¹
- □ Rotate tires (except MR2 Spyder)
- □ Replace engine coolant²
- Visually inspect brake linings/drums and brake pads/discs

Additional Maintenance Items for Special **Operating Conditions**

Driving in desert or on dirt roads:

□ Inspect ball joints and dust covers

- □ Inspect drive shaft boots
- □ Inspect engine air filter
- □ Inspect steering linkage and boots
- Tighten nuts and bolts on chassis

Driving while towing:

-			-		
🗅 Tighten	nuts	and	bolts	on	chassis

DEALER SERVICE VERIFICATION:

Scheduled Maintenance Logs 16

MILEAGE:

DATE:

105,000 Miles or 126 Months

□ Replace engine oil and oil filter¹

□ Rotate tires (except MR2 Spyder)

Usually inspect brake linings/drums and brake pads/discs

Inspect the following:

- ____ Ball joints and dust covers
- ___ Brake lines and hoses
- ___ Drive belts
- ___ Drive shaft boots

- ___ Exhaust pipes and mountings ___ Steering gear box
- ____ Steering linkage and boots

Engine coolant

Note: Driving in heavy traffic, on dirt roads or in urban, dusty or desert areas may shorten the life of the cabin air filter. Replacement may be needed if you notice reduced air flow from the air conditioner and heater or if the windows fog easily when you use the "Fresh" mode. Consult your dealer if any of these conditions occur.

Additional Maintenance Items for Special Operating Conditions

Driving in desert or on dirt roads:

Inspect engine air filter
 Tighten nuts and bolts on chassis

Driving while towing:

- □ Inspect automatic transmission fluid (Avalon)
- Inspect differential oil (Avalon)
- □ Tighten nuts and bolts on chassis

DEALER SERVICE VERIFICATION:

DATE:

MILEAGE:

Reset the oil replacement reminder ("MAINT REQD") light after replacing engine oil, if vehicle is equipped with this light.
 Initial replacement at 100,000 miles/120 months. Replace every 50,000 miles/60 months thereafter. See page 37 for additional information.

Scheduled Maintenance Logs

110,000 Miles or 132 Months 115,000 Miles or 138 Months □ Replace engine oil and oil filter¹ □ Replace engine oil and oil filter¹ □ Rotate tires (except MR2 Spyder) □ Rotate tires (except MR2 Spyder) Usually inspect brake linings/drums and Usually inspect brake linings/drums and brake pads/discs brake pads/discs Additional Maintenance Items for Special Additional Maintenance Items for Special **Operating Conditions Operating Conditions** Driving in desert or on dirt roads: Driving in desert or on dirt roads: □ Inspect ball joints and dust covers □ Inspect ball joints and dust covers □ Inspect drive shaft boots □ Inspect drive shaft boots □ Inspect engine air filter □ Inspect engine air filter □ Inspect steering linkage and boots □ Inspect steering linkage and boots Tighten nuts and bolts on chassis Tighten nuts and bolts on chassis **Driving while towing:** Driving while towing: **Tighten nuts and bolts on chassis Tighten nuts and bolts on chassis DEALER SERVICE VERIFICATION: DEALER SERVICE VERIFICATION:** DATE: MILEAGE: DATE: MILEAGE:

Scheduled Maintenance Logs

120,000 Miles or 144 Months

- □ Replace engine oil and oil filter¹
- □ Rotate tires (except MR2 Spyder)
- □ Replace cabin air filter (if equipped)
- **D** Replace engine air filter
- □ Replace spark plugs²
- □ Inspect the following:
 - ____ Ball joints and dust covers
 - ___ Brake lines and hoses
 - ___ Brake linings/drums and brake pads/discs³
 - Differential oil
 - Drive belts
 - ___ Drive shaft boots
 - ___ Engine coolant
 - ___ Engine valve clearance

- ___ Exhaust pipes and mountings
- ____ Fuel lines and connections, fuel tank band and fuel tank vapor vent system hoses
- ____ Fuel tank cap gasket ____ Radiator core and condenser
- ____ Steering gear box Steering linkage and boots
- ____ Transmission fluid or oil

Additional Maintenance Items for Special Operating Conditions

Driving in desert or on dirt roads:

□ Tighten nuts and bolts on chassis

Driving while towing:

C Replace differential oil (Avalon and models with integrated manual transmission) □ Replace transmission fluid and oil

Tighten nuts and bolts on chassis

DEALER SERVICE VERIFICATION:

DATE:

MILEAGE:

¹ Reset the oil replacement reminder ("MAINT REQD") light after replacing engine oil, if vehicle is equipped with this light. ² Required under the terms of the Emission Control Warranty. Does not apply to PZEV models (Camry with 2AZ-FE and Prius) in California, New York, Massachusetts, Maine and Vermont. For these models, replacement interval is 150,000 miles. ³ Inspect thickness measurement and disc runout.